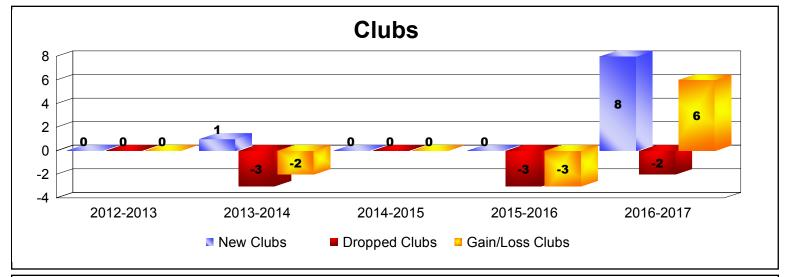
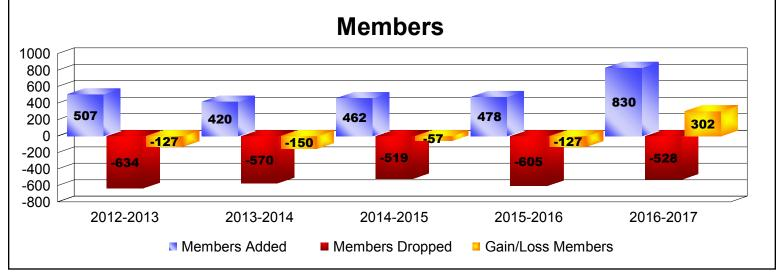
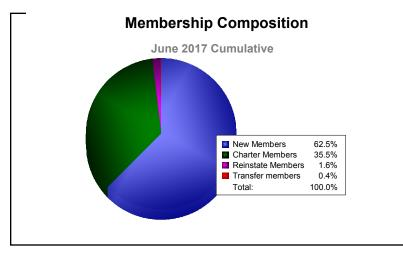
District 354 E

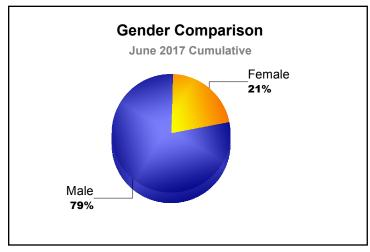
As of June 2017 Cumulative

Year	New Clubs	Dropped Clubs	Gain/ Loss Clubs	New Members	Charter Members	Reinstate Members	Transfer Members	Total Member Added	Total Members Dropped	Gain/ Loss Members
2012-2013	0	0	0	494	1	10	2	507	-634	-127
2013-2014	1	-3	-2	361	42	15	2	420	-570	-150
2014-2015	0	0	0	447	5	9	1	462	-519	-57
2015-2016	0	-3	-3	445	0	31	2	478	-605	-127
2016-2017	8	-2	6	519	295	13	3	830	-528	302
Average	2	-2	0	453	69	16	2	539	-571	-32









MBR0065 Page 1 of 1 7/21/2017 12:50:41PM